

Maxim > Design Support > Technical Documents > Application Notes > 1-Wire® Devices > APP 3599 Maxim > Design Support > Technical Documents > Application Notes > General Engineering Topics > APP 3599

Keywords: DS2760, flip chip, DS2761, DS2761 flip-chip, RoHS, lead, Pb, lead free, Pb free, battery management, fuel gauge

#### **APPLICATION NOTE 3599**

# Assembling High-Lead (Pb) DS2761 Flip-Chips in a Pb-Free Assembly Flow

Sep 16, 2005

Abstract: Usage of lead (Pb) in electrical and electronic components has recently been prohibited by the European Union through the Restriction of Hazardous Substances Directive (RoHS). Because of these regulations, assembly processes must become lead-free (Pb-free). Although the DS2761 flip-chip die are exempt from the RoHS regulations, they have been successfully assembled in a Pb-free reflow process. This application note details the Pb-free assembly process used, and the reliability stresses encountered after the assembly.

Due to the RoHS directive, many assembly processes must be performed using Pb-free solder in a Pbfree reflow process. Dallas Semiconductor assembled 479 flip-chips using a +262°C peak reflow temperature assembly process. After the assembly, the flip-chips were subject to industry standard reliability stresses. The DS2761 flip-chip die had zero critical failures and passed the reliability evaluation. The DS2760 C2 uses the same die as the DS2761 A2. It is therefore determined that the DS2761 and DS2760 flip-chip die are acceptable for use in a Pb-free reflow assembly process using the parameters listed in this document.

### Introduction

Recent regulations from the European Union limit the usage of lead (Pb) in electrical and electronic components. These regulations are formally referred to as Directive 2002/95/EC, but commonly referred to as the Restriction of Hazardous Substances Directive (RoHS). Included with the RoHS is an annex (page 5) that lists all the exemptions to the directive. Item 7 of the annex states "Lead in high melting temperature type solders (i.e. Tin-lead solder alloys containing more than 85% lead)." Dallas bump technology, commonly known as "flip-chip", is RoHS exempt due to the high melting point 95% lead (Pb) solder bump construction. For a detailed analysis of the DS2761 material content, a copy of the hazardous content for the DS2761 is included in **Appendix A**.

Due to the RoHS directive, many assembly processes must be performed using Pb-free solder in a Pbfree reflow process. The DS2761 has successfully passed reliability stresses after being assembled in a Pb-free process. This document describes the reflow process used and the reliability stresses involved.

## Pb-Free, Board Assembly Reflow Process

The DS2761 flip-chip boards were assembled using high-temperature, FR4 PC board material with a Tg

> +170°C. The CAD drawing for this board is included in **Appendix B**. The flip-chips were attached to the board using Indium5.1 Pb-free solder paste from Indium Corporation of America® (refer to the Indium5.1 product data sheet). The DS2761 flip-chips were sent through a 5-zone BTU Model SSA 70 reflow oven for assembly. The conveyor in the oven was set to 16.5 inches per minute, and zones 1 to 5 were +250°C, +230°C, +240°C, +250°C, and +280°C respectively. The peak reflow temperature was +262°C. The reflow profile is shown below in **Figure 1**, and also in **Appendix C**.

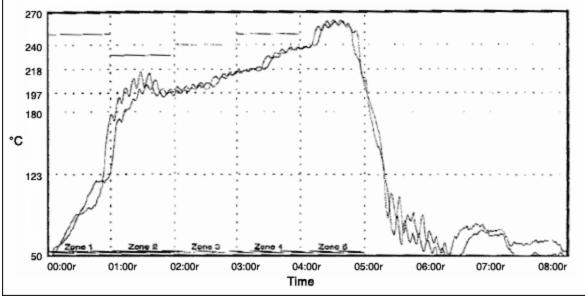


Figure 1. DS2761 reflow profile.

# DS2761 Reliability Stresses

After the Pb-free assembly process, 479 assembled boards were subject to industry-standard reliability stresses. These stresses include operating life, storage life, temperature cycle, temperature humidity bias, and unbiased moisture resistance. The DS2761 flip-chip die had zero critical failures after all tests were completed. The reliability report with all stresses and results included is available for download.

# Summary


Dallas Semiconductor's DS2761 flip-chip die are exempt from the RoHS directive, as stated on line 7 of the RoHS annex. However, the die will still be assembled using a Pb-free reflow assembly process. Dallas Semiconductor assembled 479 flip-chip boards using a +262°C peak reflow temperature assembly process. After the assembly, the boards were subject to industry-standard reliability stresses. The DS2761 flip-chip die had zero critical failures and passed the reliability evaluation. It is therefore determined that the DS2761 flip-chip die are acceptable for use in a Pb-free reflow assembly process using the parameters listed in this document. The DS2760 revision C2 and the DS2761 A2 use the same die, so this evaluation also applies to the DS2760 C2.

Appendix A. DS2761 Hazardous Content

	Environ	nertai Mana	gement end	Mətərişin Irəfq	emation	
DALLAS						
Part Number: 0127110X-025 Package Type: Pip Chip Lead-Free Dualified: No						
Water Size	Denka Strattere	Die Size (mil)	On Non (cm <sup>3</sup> )	UBM Size (Jun)	Bump Area	No of Burrys
200mm	High-load Rp chip	10479	0.06760	250	0.000003147	14
BCB No. of Legen	BCB Final Thackness Gent	BCB Density (genico)	BCB Weight (grante)	ROL TI Weight (grant)	ROL AV Resigns Spranti	UBBE Cr Minight Spranto
- 1	8	3.95	5-300064290	6-30008-92	6306.07	9
URN To Weight (grant)	USE AF	USER IN Respire Sprant	URBIT Co Weight Up and	Estitung Pa Vegit (pun)	Beldhung ber Height (gran)	Bolkon Chip Ningiti (granic)
Mar Wolgen, Total Product 2007/41988 parts Feedback						
Keine Sta	Gaser	and the Parcent		Barra I	Table 18.7	
BUR LACK	Tang St. Tang St.	Co Aleren	un phi the	ALAN KG	Sector M	
Nickel No.	County of		174	ing 31.8	Tean pr. 3 Billione (BD	
Severalization BCR - Reconcentrativations URM - United Runge Stratel RCL - Redictionation Lawer						


#### For Larger Image

Appendix B. High-Temperature FR4 Material Drawing



#### For Larger Image

Appendix C. Pb-Free Solder Reflow Profile



#### For Larger Image

#### **Related Parts**

#### DS2760

DS2761

#### More Information

For Technical Support: http://www.maximintegrated.com/support For Samples: http://www.maximintegrated.com/samples Other Questions and Comments: http://www.maximintegrated.com/contact

Application Note 3599: http://www.maximintegrated.com/an3599 APPLICATION NOTE 3599, AN3599, AN 3599, APP3599, Appnote3599, Appnote 3599 Copyright © by Maxim Integrated Products Additional Legal Notices: http://www.maximintegrated.com/legal