

🈏 🛛 Share on Twitter

in Share on LinkedIn 🖂 Email

High Efficiency, 20 A, Monolithic Silent Switcher 2 Regulator for SoC and Microprocessor Applications

Zhongming Ye Analog Devices, Inc.

Power budgets continually rise for advanced SoC (system on chip) solutions used in industrial and automotive systems. Each successive SoC generation adds power hungry devices and increases data processing speed. These devices require reliable power, including 0.8 V for cores, 1.2 V, and 1.1 V for DDR3 and LPDDR4, and 5 V, 3.3 V, and 1.8 V for peripheral and auxiliary components. Moreover, advanced SoC solutions require higher performance than traditional PWM controllers and MOSFETs can provide. As a result, the solutions necessary must be more compact, with higher current capability, higher efficiency, and, more importantly, superior EMI performance. This is where our Power by Linear[™] monolithic Silent Switcher[®] 2 buck regulators can satisfy advanced SoC power budgets while meeting SoC size and thermal constraints.

20 A Solution from 20 V Input for an SoC

The LTC7150S raises the bar for high performance in industrial and automotive power supplies. It features high efficiency, a small form factor, and low EMI. Integrated high performance MOSFETs and thermal management features enable reliable and continuous delivery of currents up to 20 A from input voltages up to 20 V without heat sinking or airflow, making the LTC7150S ideal for SoC solutions, FPGAs, DSPs, GPUs, and microprocessors in industrial, transportation, and automotive applications.

Figure 1 shows a 1.2 V output at 20 A solution for SoC and CPU power using the LTC7150S switching at 1 MHz. This circuit can be easily modified to accommodate other output combinations, including 3.3 V, 1.8 V, 1.1 V, and 0.6 V to take advantage of the wide input range of the LTC7150S. The LTC7150S has the output current capability to act as a first stage 5 V supply, which can be followed by a number of downstream second-stage switching or LDO regulators at various outputs.

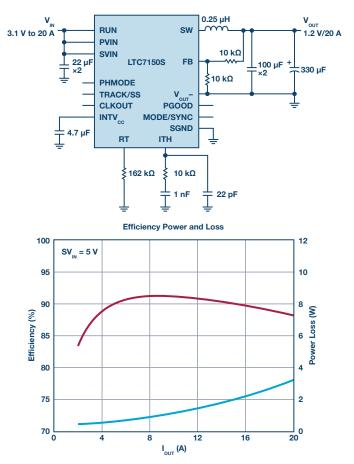


Figure 1. Schematic and efficiency of the buck converter: $12 V_{\text{IN}}$ to $1.2 V_{\text{OUT}}$ at 20 A.

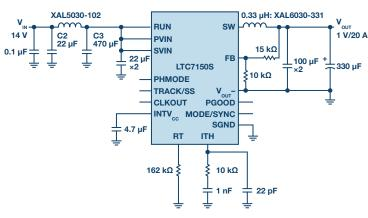


Figure 2. $V_{IN} = 14$ V, $V_{OUT} = 1$ V, 20 A. $f_{SW} = 400$ kHz.

Silent Switcher 2 with Excellent EMI Performance

Passing EMI regulations at high currents typically involves a complicated design and test challenge, including numerous trade-offs in solution size, efficiency, reliability, and complexity. Traditional approaches control EMI by slowing down the MOSFET switching edge rates and/or lowering switching frequency. Both of these strategies come with trade-offs, such as reduced efficiency, increased minimum on- and off-times, and a larger solution size. Alternative mitigation techniques, such as a complicated bulky EMI filter or metal shielding, add significant costs in board space, components, and assembly, while complicating thermal management and testing.

Analog Devices' proprietary Silent Switcher 2 architecture self-cancels EMI via integrated hot loop capacitors, which minimizes noisy antenna size. This, combined with integrated MOSFETs, significantly reduces switching node ringing and associated energy stored in the hot loop, even with very fast switching edges. The result is exceptional EMI performance while minimizing the ac switching losses. Silent Switcher 2 technology is incorporated in the LTC7150S to minimize EMI and deliver high efficiency, which greatly simplifies EMI filter design and layout, ideal for noise-sensitive environments. LTC7150S passes the CISPR 22/CISPR 32 conducted and radiated EMI peak limits with only a simple EMI filter in front. Figure 3 shows the radiated EMI CISPR 22 test result.

High Frequency, High Efficiency Fits Tight Space

Integrated MOSFETS, integrated hot loop decoupling capacitors, built-in compensation circuits—all take the design complexity out of the system and minimize total solution size with circuitry simplicity and Silent Switcher architecture.

Thanks to high performance power conversion, LTC7150S delivers high current without the need for additional heat sinks or airflow. Unlike most solutions, both low EMI and high efficiency can be achieved at high frequency operation, ensuring a small passive component size. Figure 4 shows a 2 MHz solution that uses a small 72 nH inductor and ceramic capacitors in a very low profile solution for FPGA and microprocessor applications.

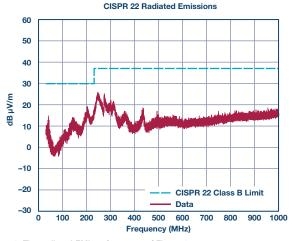


Figure 3. The radiated EMI performance of Figure 2.

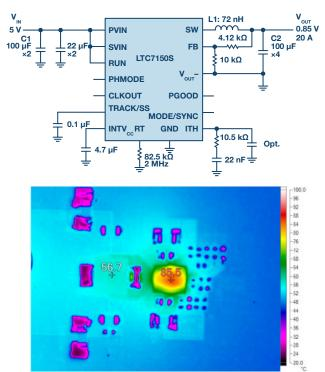


Figure 4. LTC7150S schematic and thermal image for 5 V input to 0.85 V/20 A output with $f_{SW} = 2$ MHz.

Conclusion

The demand for more intelligence, automation, and sensing in industrial and automotive environments is resulting in a proliferation of electronic systems that require increasingly high performance power supplies. Low EMI has risen from an afterthought to a key power supply requirement—in addition to solution size, high efficiency, thermal efficiency, robustness, and ease of use. The LTC7150S meets stringent EMI demands in a compact footprint by incorporating Silent Switcher 2 technology. Integrated MOSFETs and thermal management features enable robust and reliable delivery of currents up to 20 A continuously from input ranges up to 20 V, with switching frequency ranges as high as 3 MHz.

About the Author

Zhongming Ye is a senior applications engineer for power products at Analog Devices in Milpitas, California. He has been working at Linear Technology (now ADI) since 2009 to provide application support on various products including buck, boost, flyback, and forward converters. His interests in power management include high performance power converters and regulators of high efficiency, high power density, and low EMI for automotive, medical, and industrial applications. Prior to this, he worked at Intersil for three years on PWM controllers for isolated power products. He obtained a Ph.D. in electrical engineering from Queen's University, Kingston, Canada. Zhongming was a senior member of IEEE Power Electronics Society. He can be reached at *zhongming.ye@analog.com*.

Online Support Community



Engage with the

Analog Devices technology experts in our online support community. Ask your tough design questions, browse FAQs, or join a conversation.

Visit ez.analog.com

Analog Devices, Inc. Worldwide Headquarters

Analog Devices, Inc. One Technology Way P.O. Box 9106 Norwood, MA 02062-9106 U.S.A. Tel: 781.329.4700 (800.262.5643, U.S.A. only) Fax: 781.461.3113

Analog Devices, Inc. Europe Headquarters

Analog Devices GmbH Otl-Aicher-Str. 60-64 80807 München Germany Tel: 49.89.76903.0 Fax: 49.89.76903.157

Analog Devices, Inc. Japan Headquarters

Analog Devices, KK New Pier Takeshiba South Tower Building 1-16-1 Kaigan, Minato-ku, Tokyo, 105-6891 Japan Tel: 813.5402.8200 Fax: 813.5402.1064

Analog Devices, Inc. Asia Pacific Headquarters

Analog Devices 5F, Sandhill Plaza 2290 Zuchongzhi Road Zhangjiang Hi-Tech Park Pudong New District Shanghai, China 201203 Tel: 86.21.2320.8000 Fax: 86.21.2320.8222 ©2018 Analog Devices, Inc. All rights reserved. Trademarks and registered trademarks are the property of their respective owners. Ahead of What's Possible is a trademark of Analog Devices. DV20694-0-9/18

analog.com

